




As versatile as your profiles.

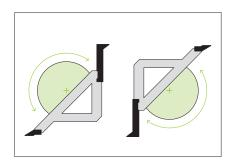
CIDAN FORMA Z is a powerful, versatile and efficient production resource that fulfils all criteria demanded of an industrial metal folder. The design of the folding beam allows straightforward folding upwards or downwards. The Combi beam rotation between two tooling set ups and the unique geometry give you unrivalled working space. The newly developed folding beam construction with automatic crowning along with automatic settings for bending centre and thickness, give unrivalled quality in all thicknesses. Tool locking is automatic for easy handling and greater safety. The back gauge can be raised or lowered automatically allowing greater flexibility in combination with the segmented lower beam rail. With the folding beam as gauge even non-parallel products can be folded. And with the vacuum grip attachment that automatically positions your material, working with this machine becomes streamlined, faster and efficient

Get your production moving with maximum flexibility, precision, safety and ergonomics – with or without robots.


The most important advantages:

- For both large and smaller batches.
- ✓ Easy to run from gauge side.
- High precision and productivity with vacuum grip.
- ✓ Very suitable for robot operation.
- ✓ The front gauge allows folding non-parallel details.
- ✓ Ergonomic, safe and efficient.





With the **combi beam** you have the advantage of a straight rail with angled upper beam and high divided tooling with the same tool set-up and changes can be made in less than ten seconds.



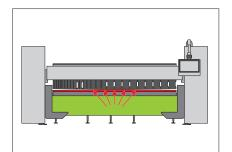
Multifold is standard for all Z-machines, i.e. all tooling is divided. Combined with height adjustable back gauge, Multifold gives unsurpassed flexibility for profile geometry.



In **tool change position**, changes are made quickly and safely. The control system confirms that the right tool has been chosen and is correctly mounted.



Collapsable Corner Tools (optional). With Collapsable corner tools, removing parts with inward flanges from the machine is simple.



Crowning of the folding beam rail gives perfect right angles and measurements along the entire profile. On Z-machines this function is controlled from the values programmed and adjustment is completely automatic.



With **vacuum grippers** in the backgauge you can fold details with less assistance from the operator and with greater precision. This also shortens cycle times.

Find out more about FORMA Z on our demo video: https://youtu.be/IZ0nlRmT2Qc

	Working length mm (")	Folding capacity			Opening height	Outer dimensions			Weight	Motor	
		Steel ¹ mm (ga)	Stainless ² mm (ga)	Aluminium ³ mm (")	Clamping beam mm (")	Length mm (")	Width mm (")	Height mm (")	kg (lbs)	Clamping beam kW (hp)	Folding beam kW (hp)
FORMA Z 32	3200 (126)	3.0 (11)	2.0 (14)	4.5 (0.178)	210 (8.27)	4900 (193)	2750 (108)	2000 (79)	6960 (15344)	2 x 1.1 (2 x 1.5)	2 x 4.0 (2 x 5.4)
FORMA Z 41	4100 (161)	2.0 (14)	1.4 (17)	3.5 (0.138)	210 (8.27)	5800 (228)	2750 (108)	2000 (79)	8350 (18408)	2 x 1.1 (2 x 1.5)	2 x 4.0 (2 x 5.4)

Tensile strength $^{1)}400\ N/mm^{2}\ ^{2)}600\ N/mm^{2}\ ^{3)}200\ N/mm^{2}.$

Dealer

